2020 02 29

# Paradoxical oncologic results of HPV vaccination in real life A cancer registers study

Dr Nicole Delépine Dr Gérard Delépine

**Gardasil** Faith and propaganda *versus* hard evidence



Dr G Delépine surgeon oncologist statistician N Delépine pediatrician oncologist

Paris, France

nicole.delepine@bbox.fr
gerard.delepine@bbox.fr

#### Authors have no competing interest

# WHY SUCH A STUDY ABOUT HPV VACCINE ?

A huge world propaganda leads families to vaccine their girls and now boys and make them feel guilty to hesitate

The many complications already known don't stop the vaccine hysteria

we decide to explore the true oncologic results of a 12Y campaign on the official goal : decrease of cervix cancer in the population in real life

we focus on hard evidence as described in official statistics (national cancer registers)

### More than forty papers describe the efficacy of vaccine on infection and benign lesions No one study on cancer incidence !



# It is time to evaluate the vaccine effectiveness on cancer

- Marketing has been authorized14 years ago and vaccination campaign began 2007 in Australie, 2008 ans in GB and 2009-2010 in Scandinavia
- cancer registries publish world standardized incidences on global population including 2018
  - estimates for 2019 and precise age groups results until 2014-2016
- (7 years average follow up)
- The girls vaccinated when less than 13 y did not enter the age risk period (>20) at last publications
  - But most of vaccination campaign included « catch vaccination for girls 13-18 (26 in Australia)
  - These catch up vaccinated girls aged 20-25 (20-33 in Australia) already permit a pertinent evaluation on oncologic effectiveness

### Failure of prevention can be quickly obvious !

According to the natural history of cancer, the advocates of HPV vaccin pretend that we should wait 20 years to prove the oncologic efficacy of vaccin. But a vaccine can completly modify the natural course of an illness (that is even why it is given!)

- It takes a long time to affirm the efficacy of a preventive effect
- But the failure of the protection can sometimes become obvious very quickly
- To prove that the Titanic was truly unsinkable would have required decades of navigation on the most dangerous seas of the world.
- Demonstrating that it was not, took only a few hours ...
- This "Titanic" demonstration is unfortunately reproduced by the Gardasil



Willy Stöwer – Magazine Die Gartenlaube

## Method

To evaluate the results of a oncologic preventive action in real life the national cancer registries constitute the indisputable data bases

We included in our study all countries practicing cervix screening, with high vaccination coverage, national cancer registry, and enough population to permit age group comparisons

Only four countries met these criteria: Australia, United Kingdom, Sweden and Norway

Their evolution after vaccination were compared to those of France (vaccin coverage <20%) and Denmark

# All our data can be obtain from :



https://www.cancerresearchuk.org/healthprofessional/cancer-statistics/statistics-by-cancertype/cervical-cancer



Australian Government Australian Institute of Health and Welfare

hhttps://www.aihw.gov.au/reports/cancer/cancer-data-in-australia/contents/trend ttps://cervical-cancer.canceraustralia.gov.au/statistics

International Agency for Research on Cancer





Global Cancer Observatory gco.iarc.fr/databases.php

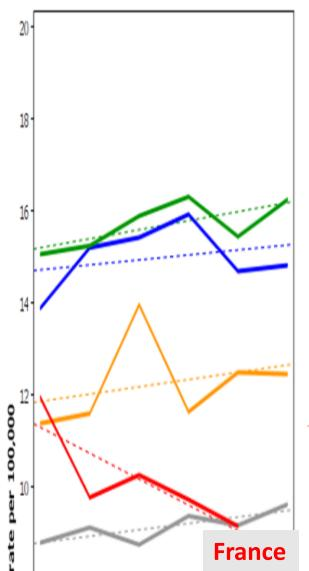


https://www.cancerresearchuk.ohttp://wwwdep.iarc.fr/NORDCAN/english/frame.asprg/health-professional/



#### Cervix uteri Age Standardised Incidence Rate (World), age [20-85+]

# Incidences trends : 2006-2012



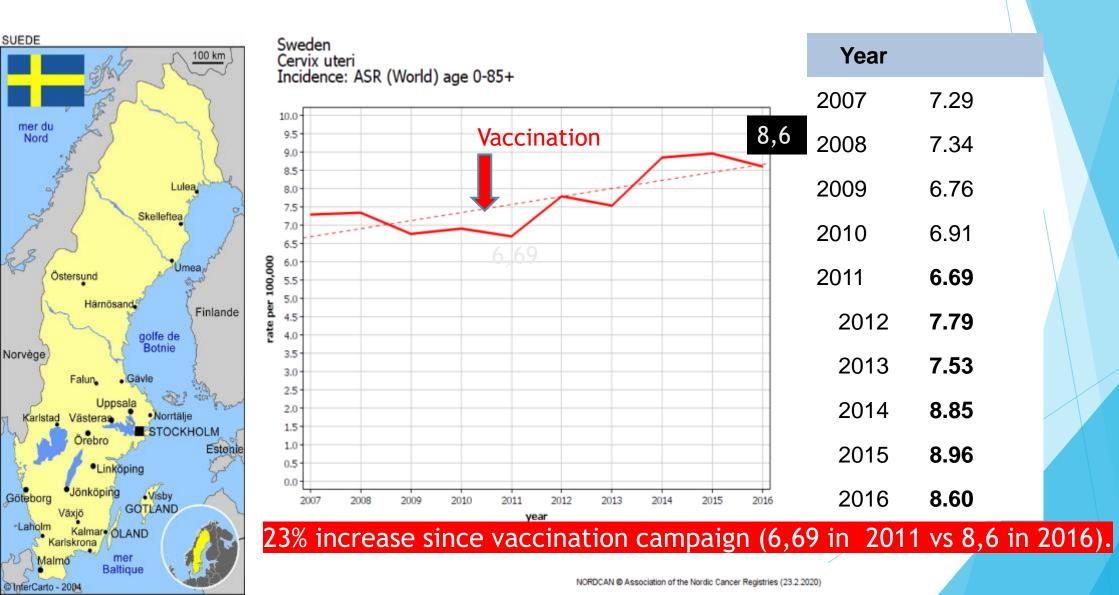
#### For women 20-85 (I'IARC-OMS data base)

Global Cancer Observatory gco.iarc.fr/databases.php

France (9 reg						
Netherlands	Year	France	Norway	Scotland	d England	d Australia
	2007	11.94	15.05	13.88	11.38	8.78
Norway	2008	9.77	15.24	15.19	11.59	9.11
UK, Scotland	2009	10.25	15.88	15.42	13.96	8.74
UK, England	2010	9.72	16.30	15.92	11.63	9.36
Australia	2011	9.14	15.44	14.68	12.48	9.16
	2012	-	16.24	14.81	12.45	9.61

In France with low vaccine coverage the 2006-2012 evolution was favourable compared to countries with high vaccine coverage

#### Sweden







#### in last ten years incidence of cervix cancer increased by 5%

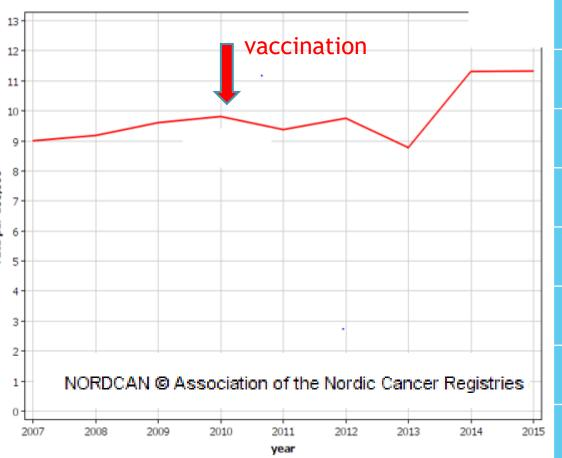
: Incidence of, and mortality from, malignant neoplasm of the cervix uteri<sup>1</sup> in England, 2007 to 2017

_	2007	2008	2009	2010	2011	2012	2013	2014	2015	2016
count	1 753	1 860	2 188	1 858	2 008	1 979	2 061	2 017	2 004	2 054
count_	2 337	2 438	2 785	2 369	2 557	2 547	2 678	2 608	2 528	2 594
rate	12,6	13,2	15,4	13,1	14,0	13,8	14,3	14,0	13,8	14,1
rate	9,1	9,3	10,6	8,9	9,6	9,5	9,9	9,5	9,2	9,4
						/				
	count_ rate	count 1 753 count 2 337 rate 12,6	count 1 753 1 860 count 2 337 2 438 rate 12,6 13,2	count 1 753 1 860 2 188 count 2 337 2 438 2 785 rate 12,6 13,2 15,4	count 1 753 1 860 2 188 1 858 count 2 337 2 438 2 785 2 369 rate 12,6 13,2 15,4 13,1	count       1 753       1 860       2 188       1 858       2 008         count       2 337       2 438       2 785       2 369       2 557         rate       12,6       13,2       15,4       13,1       14,0	count       1 753       1 860       2 188       1 858       2 008       1 979         count       2 337       2 438       2 785       2 369       2 557       2 547         rate       12,6       13,2       15,4       13,1       14,0       13,8	count       1 753       1 860       2 188       1 858       2 008       1 979       2 061         count       2 337       2 438       2 785       2 369       2 557       2 547       2 678         rate       12,6       13,2       15,4       13,1       14,0       13,8       14,3	count       1       753       1       860       2       188       1       858       2       008       1       979       2       061       2       017         count       2       337       2       438       2       785       2       369       2       557       2       547       2       678       2       608         rate       12,6       13,2       15,4       13,1       14,0       13,8       14,3       14,0	count       1 753       1 860       2 188       1 858       2 008       1 979       2 061       2 017       2 004         count       2 337       2 438       2 785       2 369       2 557       2 547       2 678       2 608       2 528         rate       12,6       13,2       15,4       13,1       14,0       13,8       14,3       14,0       13,8

#### NORWAY



#### Norway Cervix uteri Incidence: ASR (World) age 0-85+

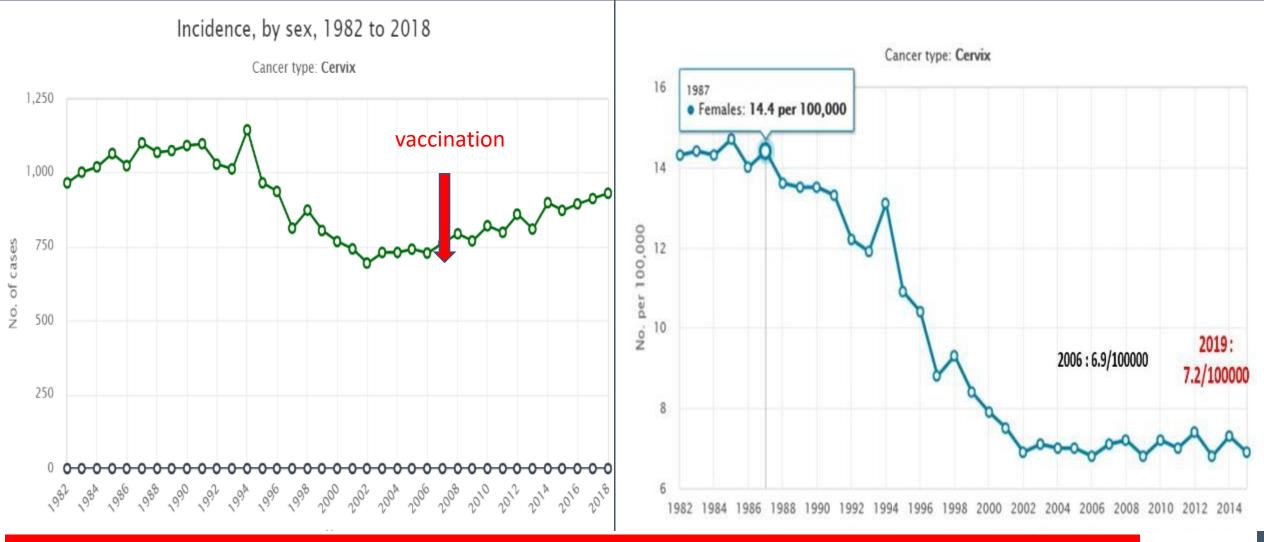


Year	
2008	9.22
2009	9.53
2010	9.62
2011	9.68
2012	9.30
2013	9.92
2014	10.60
2015	11.10
	2008 2009 2010 2011 2012 2013 2014

#### Incidence increased by 15% (9,62 vs 11,1)

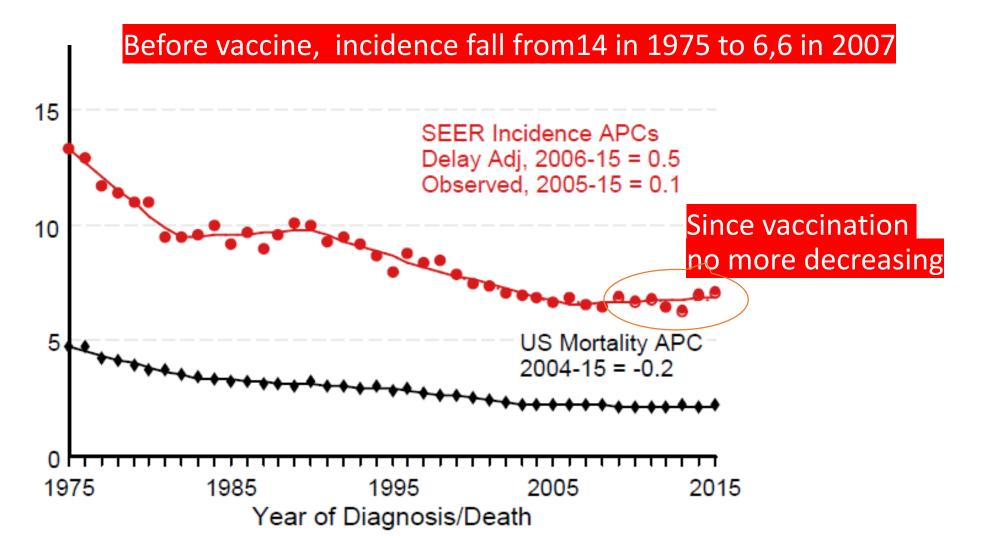
# Australia incidence increased by 4,3% since vaccination

https://www.aihw.gov.au/reports/cancer/cancer-data-in-australia/contents/trend



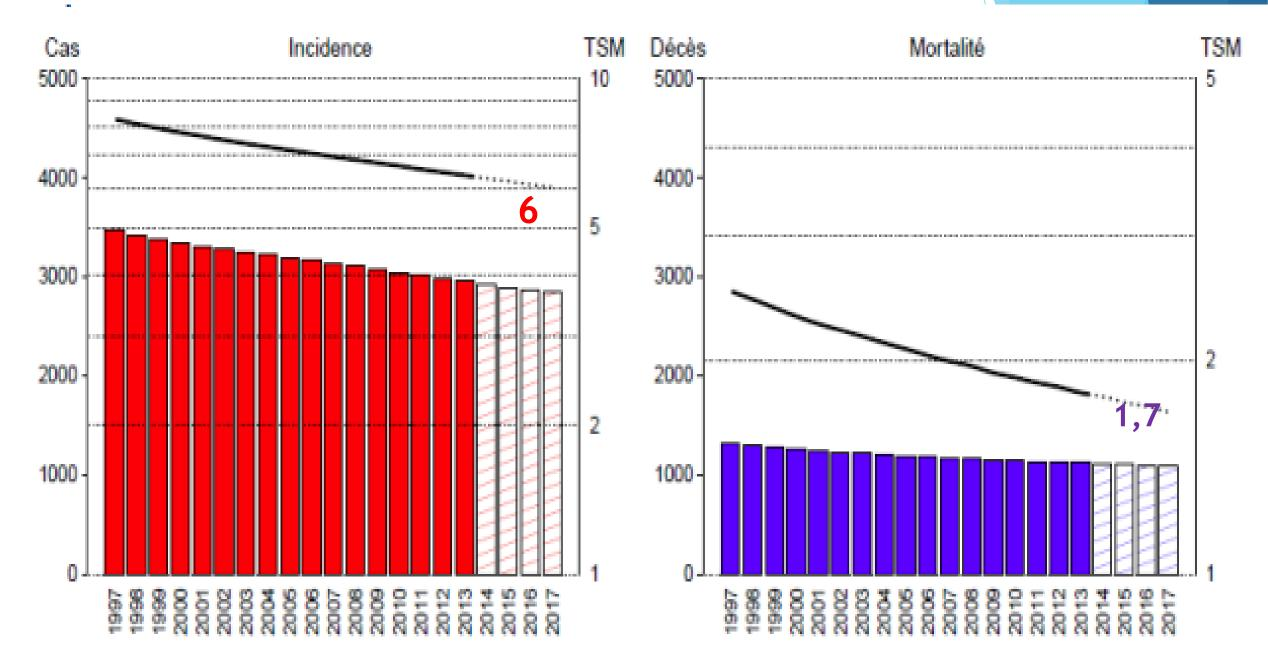
In 2006 age standardized incidence was 6,9 / 100000. In 2019, 7,2 / 100 000 is expected

## USA: 1975 - 2015



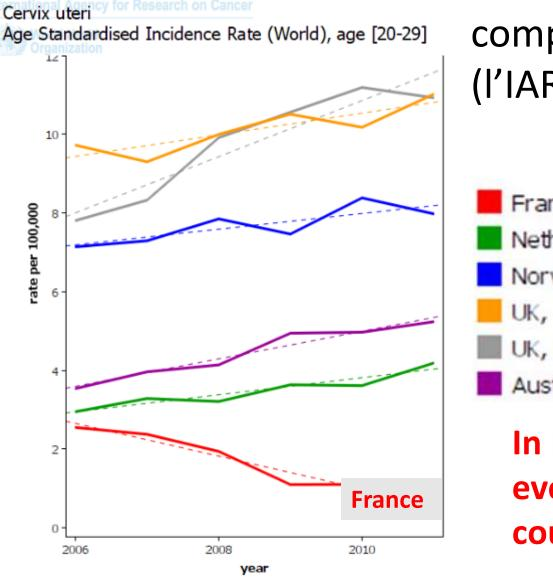
Source: SEER 9 areas and US Mortality Files (National Center for Health :

### In France, with less than 20% vaccin coverage



# Oncologic results in women 20-24 (catch up vaccinated) compared to women 50 and older (unvaccinated)

# First years after marketing authorization



comparatives incidences trends for20-29 (l'IARC-OMS data)

France (9 registries) Netherlands Norway UK, Scotland UK, England Australia

In France with low vaccine coverage the evolution was favourable compared to countries with high vaccine coverage

### Australia

Campaign began in 2007 Concerned girls 12 -26 y 20 à 35 y in 2016

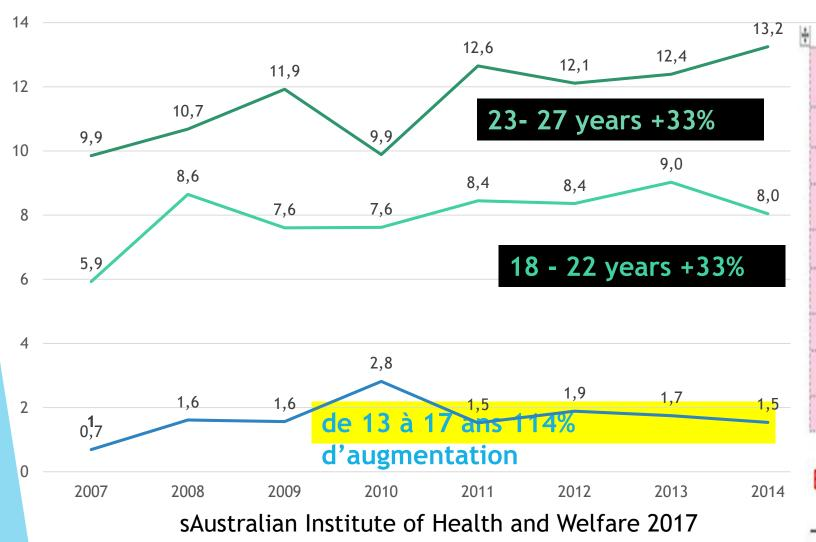
5

#### Significant events in human papillomavirus (HPV) vaccination practice in Australia

nci

Year	Month	Intervention
2006	June	4-valent human papillomavirus vaccine (4vHPV) registered for use in females aged 9–26 years as a 3-dose schedule
2007	March	2-valent human papillomavirus vaccine (2vHPV) registered for use in females aged 10-45 years as a 3-dose schedule
	April	A 3-dose schedule or HPV recommended for temales aged 12-26 years
2007	Аргіі	A 3-dose schedule of 4vHPV funded for females aged 12–13 years, delivered through a school-based program
	Juny	Time-limited catch-up program of a 3-dose schedule of 4vHPV delivered through schools or primary care providers targeting females aged 14–26 years

#### Australia incidence trends of cancers in vaccinated age groups



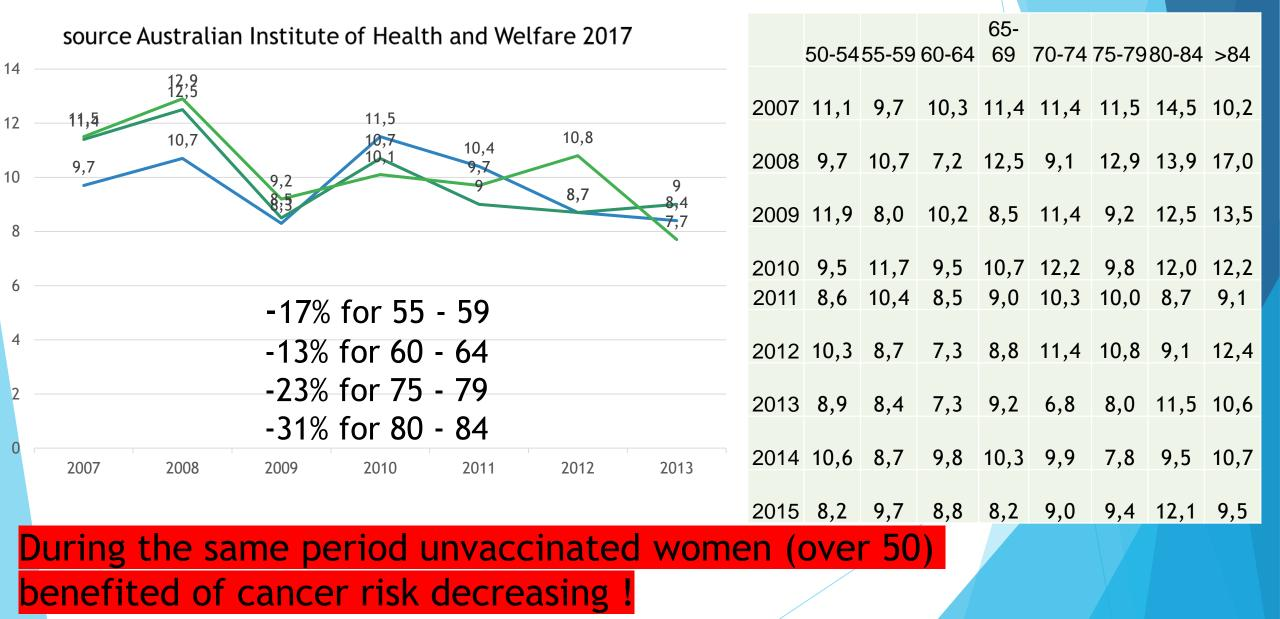
<u>*</u>					
		15-19	20-24	25-29	30-34
	2007	0,1	0,7	5,9	9,9
	2008	0,1	1,6	8,6	10,7
	2009	0,0	1,6	7,6	11,9
	2010	0,0	2,8	7,6	9,9
	2011	0,0	1,5	8,4	12,6
	2012	0,3	1,9	8,4	12,1
	2013	0,0	1,7	9,0	12,4
	2014	0,2	1,5	8,0	13,2

#### Evolution de l'incidence des cancers invasifs chez les australiennes vaccinées

<sup>1</sup> Australian Institute of Health and Welfare (AIHW) 2017 Australian Cancer Incidence and Mortality (ACIM) books : cervical cancer Canberra : AIHW. <Http ://www.aihw.gov.au/acim-books>.

#### After vaccination incidence increased!

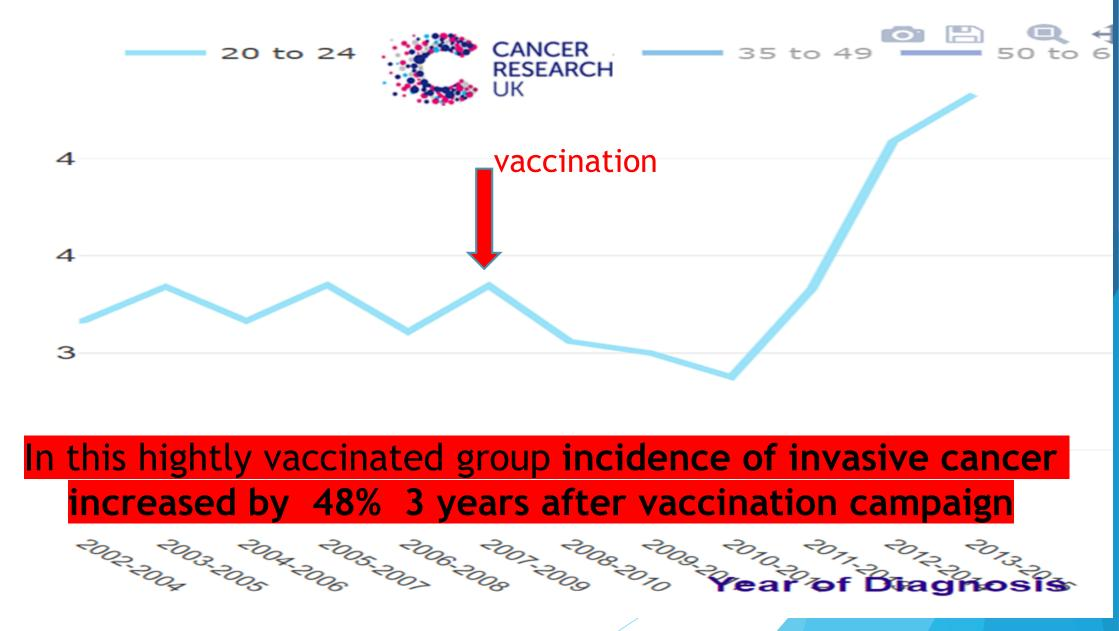
# Australia incidence trends for women over 50

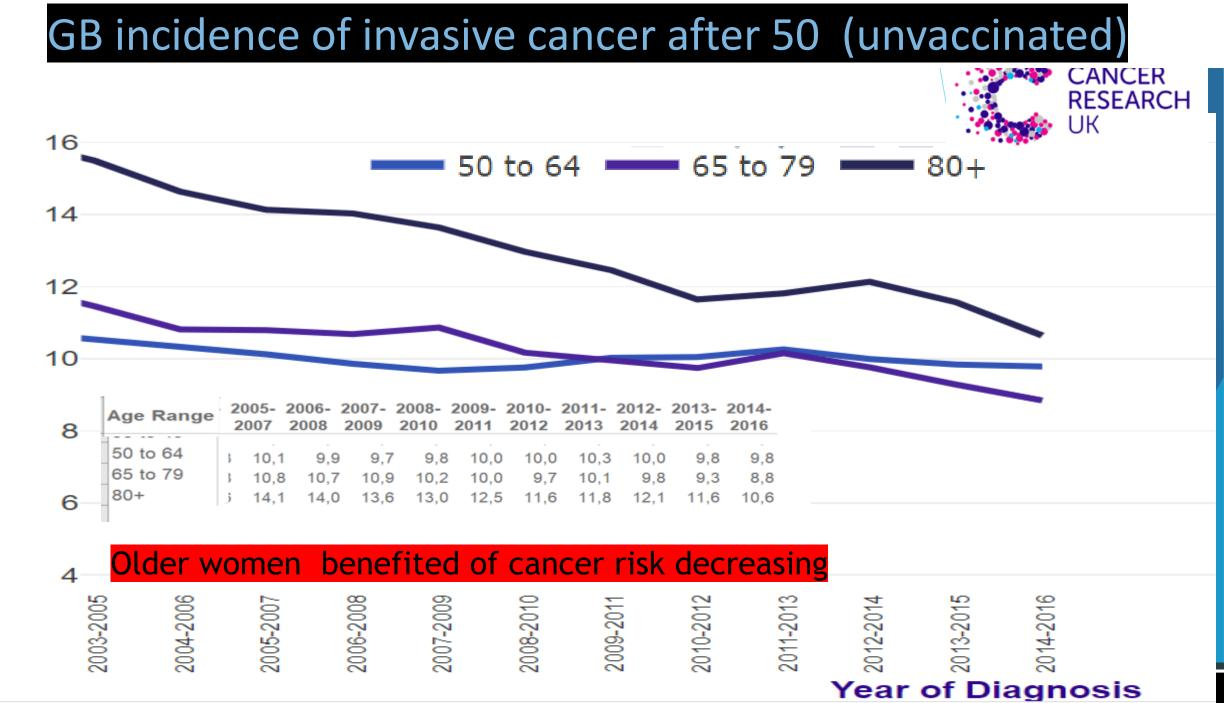


#### GREAT BRITAIN incidence of invasive cancers in 20-24 women

#### Cervical Cancer (C53), European Age-Standardised incidence Rates,

Incidence Rate per 100,000

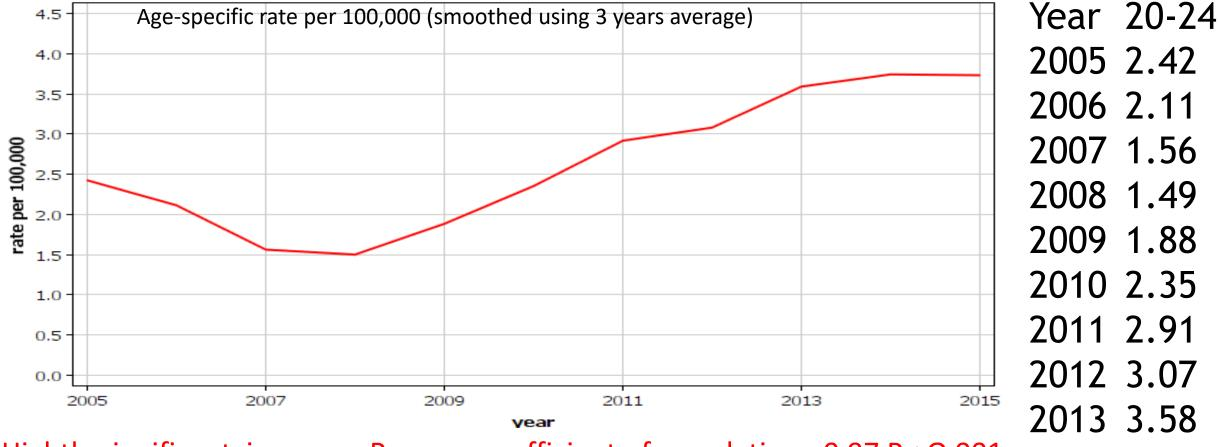




Incidence Rate per 100,000

### Sweden 20-24 women in 2016 (vaccine coverage over 60%.)

#### Incidence: Sweden Cervix uteri



Hightly significant increase. Pearson coefficient of correlation : 0,97 P< 0,001

2009 1.88 2010 2.35 2011 2.91 2012 3.07 2013 3.58 2014 3.74 2015 3.73

### Sweden : incidence of invasive cancer after 50 (unvaccinated

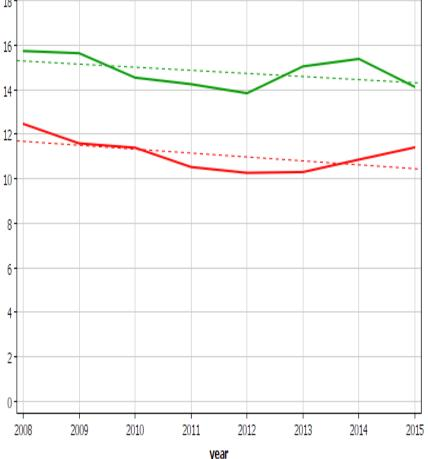
In these groups of unvaccinated women incidence of cancer continously decreased

	Age-specific rate per 100,000 (smoothed using 3 years average)				
Year	50-74	75+			
2008	12.44	15.71			
2009	11.56	15.61			
2010	11.37	14.51			
2011	10.50	14.22			
2012	10.24	13.81			
2013	10.27	15.02			
2014	10.83	15.35			
2015	11.38	14.09			

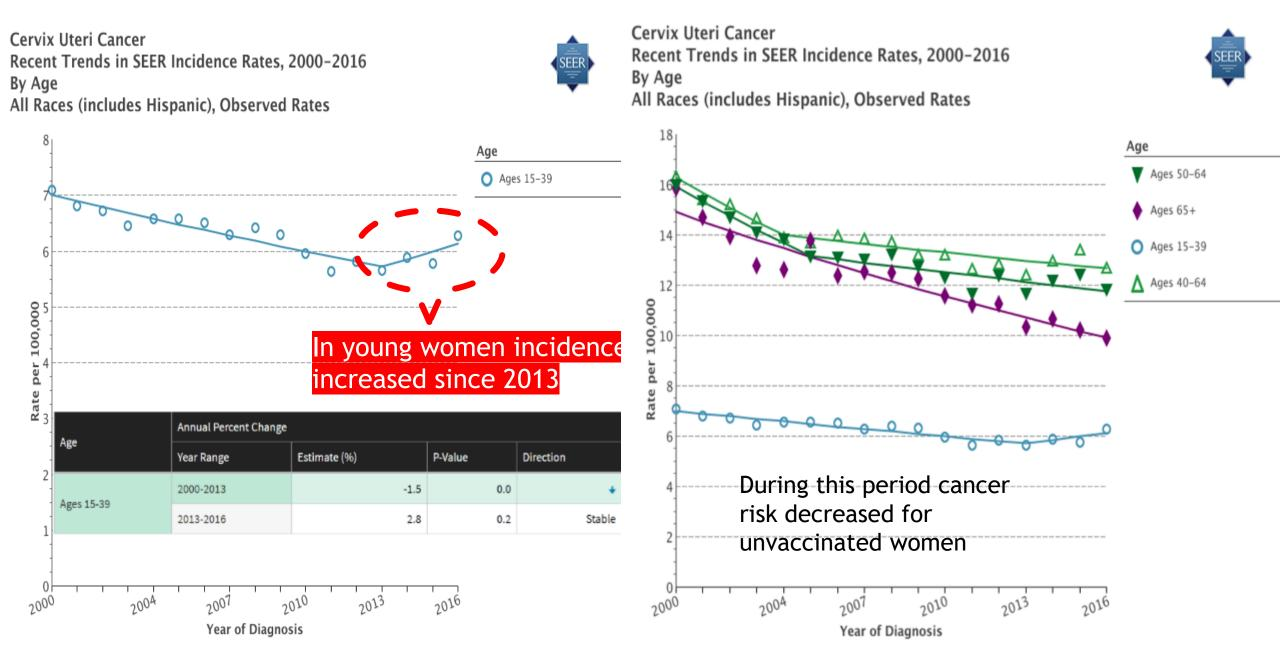


00,00

50-74 75+



### USA: INCIDENCE 2000-2016 ACCORDING TO AGE



# Which prediction for the next 20 years?

A lot of prediction written by authors close to firms or vaccination agencies

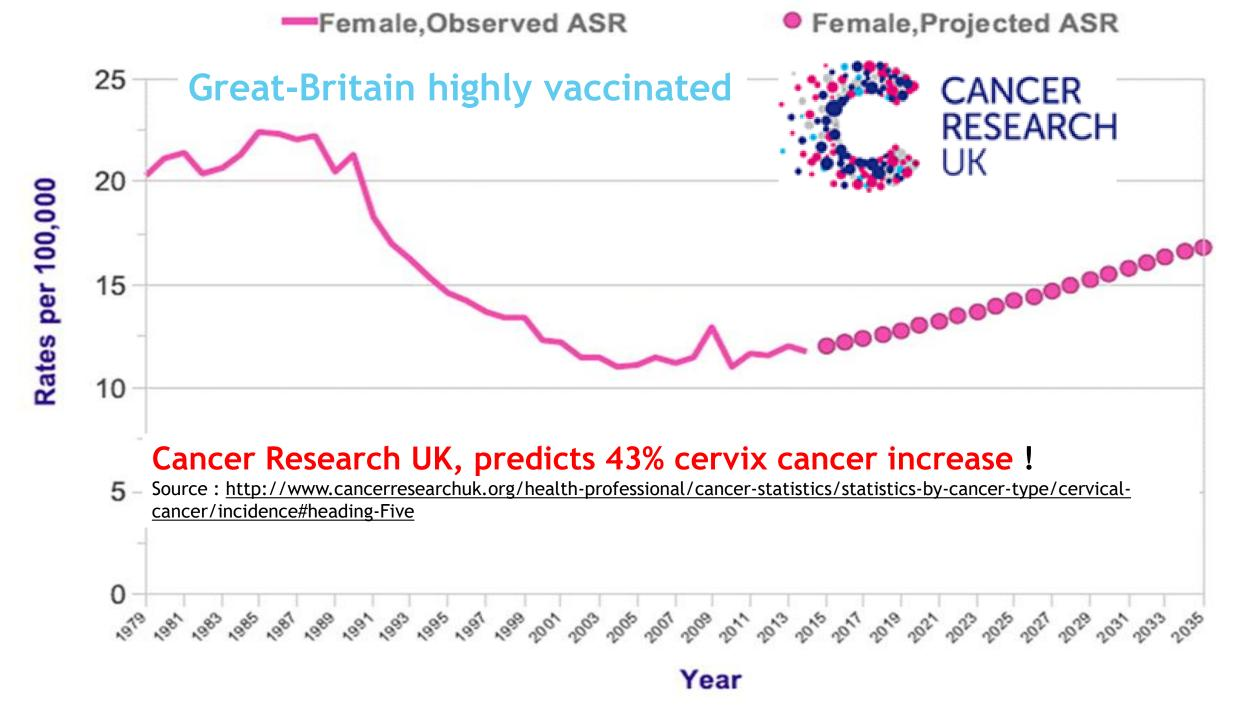
predict that vaccination may beat cervix cancer.

But their predictions are based on the evolution of infection by HPV infection

Prediction made by agencies of statistics based only on observed cancer rates are very borrying

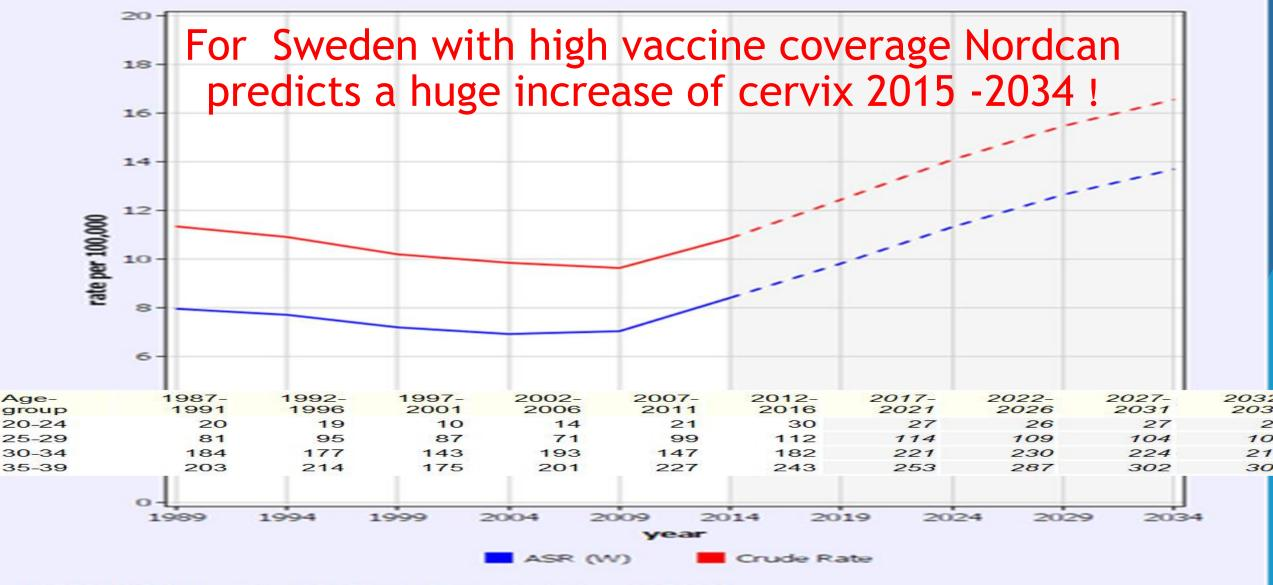






### **Projection Sweden**

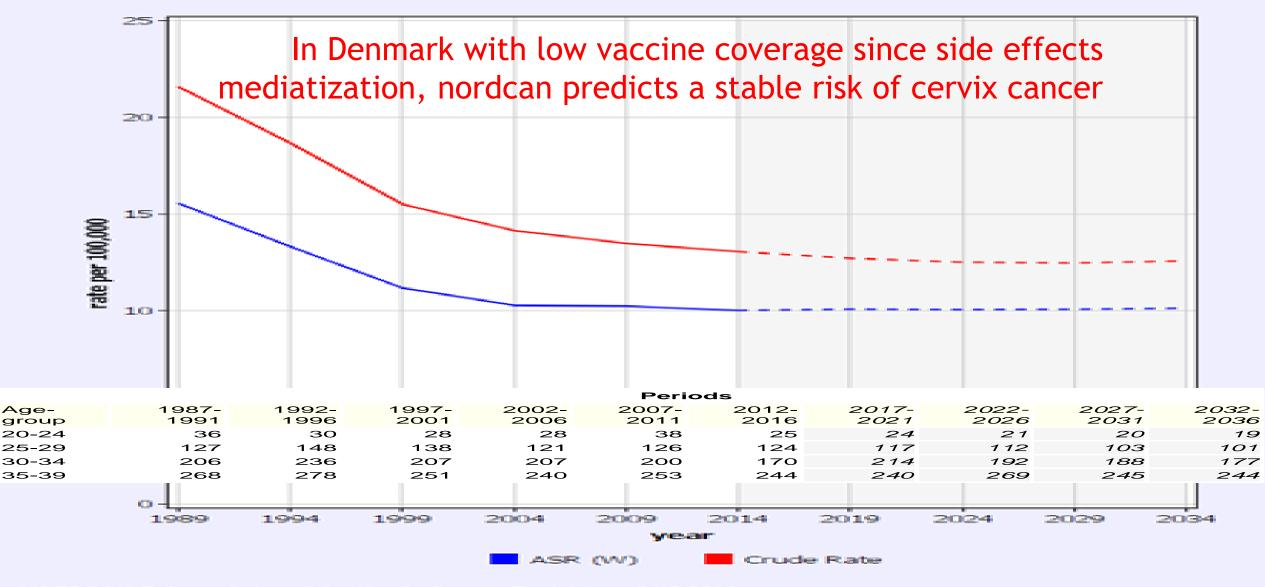
#### Cervix uteri Sweden



NORDCAN @ Association of the Nordic Cancer Registries - 24.5.2019

# paradoxical prediction of Nordcan for Denmark

Prediction of cancer incidence: rates Cervix uteri Denmark



NORDCAN @ Association of the Nordic Cancer Registries - 24.5.2019

# Resistance is worth !



Cervix uteri Age Standardised Incidence Rate (World), age [20-29]

- Denmark
- France (9 registries) Italy (8 registries)
- Netherlands
- Norway
- Spain (9 registries)
- Switzerland (6 registries)
- UK, Scotland
- UK, England
- Australia
- New Zealand

France and Denmark withlow vaccine coverage benefited of better incidence trends !

